

Karagozian & Case 2550 N. Hollywood Way Suite 500 Burbank, CA 91505 (818) 240-1919 www.kcse.com

Satellite Office: Albuquerque, NM (505) 291-4489

Blast Effects Analysis of Convault Aboveground Storage Tank (AST)

By: Leonardo Torres Paul Carpenter Joe Magallanes

Prepared for: Convault Inc.

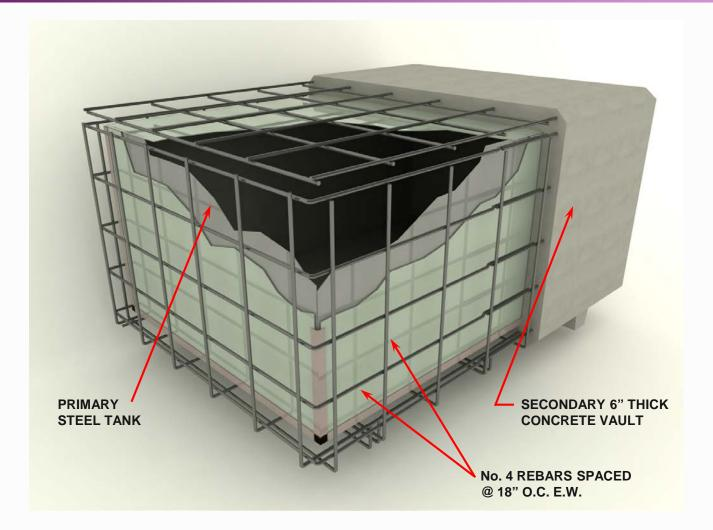
October 24, 2007

© 2007 Karagozian & Case



2000 gallon Convault AST

B-07-149 pg 2



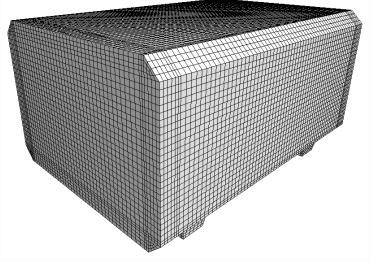
High Fidelity Physics Based (HFPB) Model of Convault AST



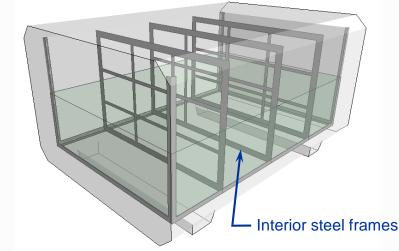
B-07-149 pg 3

- Concrete is modeled using solid elements measuring roughly 2" x 2" x 2"
- Steel reinforcement is modeled using beam elements merged together with concrete elements
- Primary steel tank, steel angles and interior steel frames are modeled using shell elements
- Roughly half the calculations were performed with the AST half full of liquid. The liquid is modeled using solid elements with the material properties of water

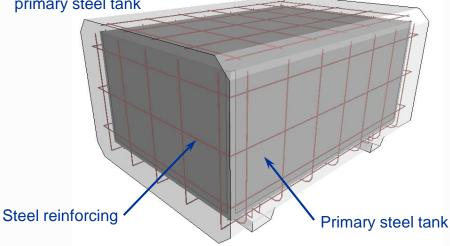
Finite element mesh geometry for AST



AST half-full of liquid showing interior steel frames



View of HFPB model showing steel reinforcing and primary steel tank





Explosive Threat Scenarios

B-07-149 pg 4

Man-portable improvised explosive device (MPIED)

- Representative of a charge size that can be carried in a suitcase
- Approximately equivalent to a charge weight of 50 pounds of TNT
- Standoff distances ranged from 6 inches to 20 feet

Vehicle-born improvised explosive device (VBIED)

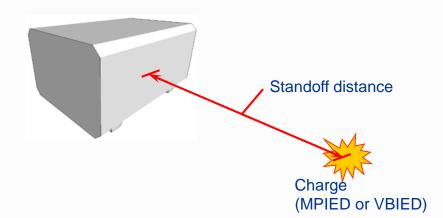
- Representative of a charge size that can be carried in a compact sedan
- Approximately equivalent to a charge weight of 500 pounds of TNT
- Standoff distances ranged from 5 feet to 100 feet

Vapor cloud explosion (VCE)

 Upper bound estimate of load expected in the event of an accidental vapor cloud explosion

mb Threat S	Stand-Off Dista	× * 1 2 1		
Threat Description		Explosives	Building	Outdoor
		Capacity¹(TNT	Evacuation	Evacuation
		Equivalent)	Distance ²	Distance ³
	Pipe Bomb	5 LBS/ 2.3 KG	70 FT/ 21 M	850 FT/ 259 M
<u>đ. 75</u>	Briefcase/	50 LBS/	150 FT/	1,850 FT/
	Suitcase Bomb	23 KG	46 M	564 M
0	Compact Sedan	500 LBS/ 227 KG	320 FT/ 98 M	1,500 FT/ 457 M
0 0	Sedan	1,000 LBS/ 454 KG	400 FT/ 122 M	1,750 FT/ 533 M
0-0	Passenger/	4,000 LBS/	600 FT/	2,750 FT/
	Cargo Van	1,814 KG	183 M	838 M
	Small Moving Van/	10,000 LBS/	860 FT/	3,750 FT/
	Delivery Truck	4,536 KG	262 M	1,143 M
	Moving Van/	30,000 LBS/	1,240 FT/	6,500 FT/
	Water Truck	13,608 KG	378 M	1,981 M
,	Semi-Trailer	60,000 LBS/ 27,216 KG	1,500 FT/ 457 M	7,000 FT/ 2,134 M

Source: National Counterterrorism Center (NCTC)



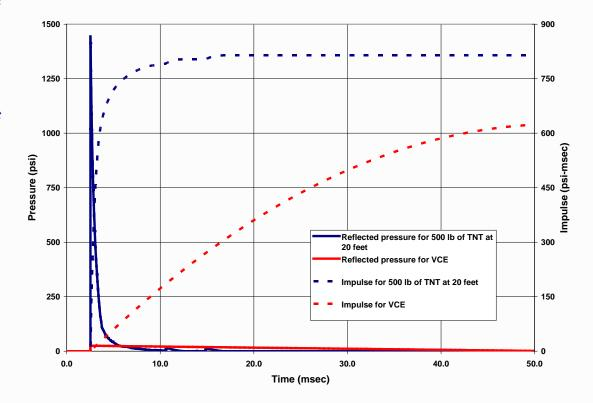
Comparison of HE Loading to LoadingKeCfrom Vapor Cloud ExplosionB-07-149pg 5

HE Loading (500 lb TNT at 20 foot standoff)

- Max Pressure: 1444 psi
- Max Impulse: 815 psi-msec
- Short duration: < 10 msec</p>

VCE

- Max Pressure: 25 psi
- Max Impulse: 625 psi-msec
- Long duration: ~ 50 msec






B-07-149

pg 6

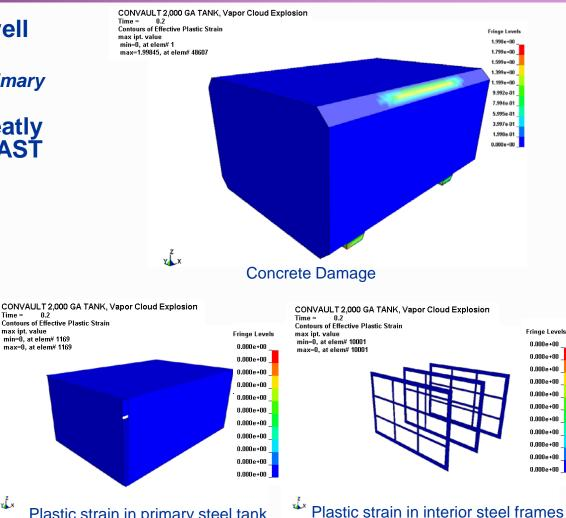
Results for VCE

Performed exceptionally well

- Minor concrete damage
- *Little to no plastic strain in primary steel tank and internal frames*
- **Exterior concrete layer greatly** enhances performance of AST



Example of damage to unprotected steel pressure vessel failure following a large VCE



Plastic strain in primary steel tank

0.2

min=0, at elem# 1169

max=0, at elem# 1169

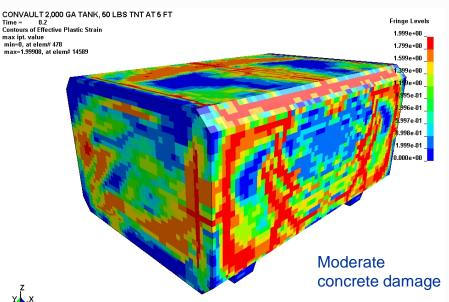
Time =

max ipt. value

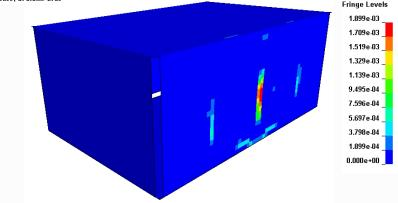


Response to MPIED at 5' Standoff

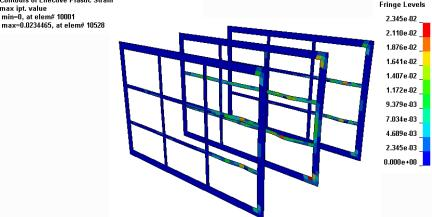
- 50 pounds of TNT at a close standoff distance (5 feet)
- Moderate damage to the exterior concrete. Cracking can be expected, however will remain intact
- Damage incurred by concrete attenuates load imparted to steel tank
 - Very minor plastic strains measured in primary steel tank and interior frames (less than 1%)
- Very minor overall displacement of tank (less than 1")



CONVAULT 2,000 GA TANK, 50 LBS TNT AT 5 FT Time 0.2 Contours of Effective Plastic Strain max ipt. value min=0, at elem# 1169 max=0.0189899, at elem# 2789



CONVAULT 2,000 GA TANK, 50 LBS TNT AT 5 FT Time = 0.2 Contours of Effective Plastic Strain max ipt. value min=0, at elem# 10001



Low deformation and plastic strain on primary steel tank and internal steel frames



Rigid Body Displacement

B-07-149 pg 8

Two basic uses for Convault AST's

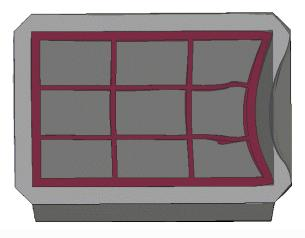
- Vehicle fueling
 - + Fuel lines attached
- Diesel fuel storage for generator
 - Pipes used to provide connection to generator equipment
- Large displacements only seen when the AST is loaded with 500 pound charge at close standoff distances of 10 feet or less

Rigid body displacements for MPIED and VBIED loads for the half-full AST

Case	Run	Loading Description		Rigid body
		Weight	Standoff	displacement
		(lbs)	(feet)	
	Run04	50	5	0.6 inches
MPIED	Run07	50	10	< 0.1 inches
	Run01	50	20	< 0.1 inches
VBIED	Run03	500	20	1.1 inches
	Run10	500	40	< 0.1 inches
	Run11	500	60	< 0.1 inches
	Run12	500	100	< 0.1 inches

CONVAULT 2,000 GA TANK, 500 LBS TNT AT Time = 0.059999

v k





Concrete Damage

B-07-149 pg 9

Estimated concrete damage

- □ High: 70% or more
- □ Moderate: 30% to 70%
- □ Low: 30% or less

100 90 80

70

60 50 40

30

20

10

0

0

10

LEGEND:

20

Symbol

-A-WTNT = 500 lbs

30

40

50

Standoff Distance (feet)

Color ■ High Concrete Damage

60

70

Moderate Concrete Damage

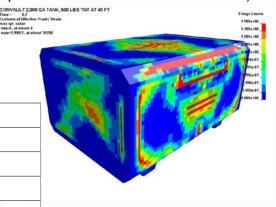
Low Concrete Damage

80


90

Estimated Concrete Damage (%)

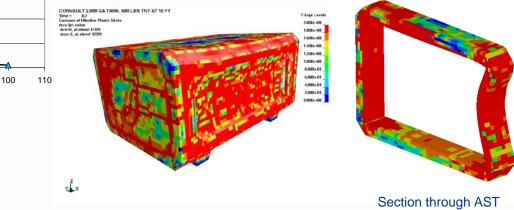
Low concrete damage (500 pounds of TNT at 40-foot standoff)



Moderate concrete damage (50 pounds of TNT at 5-foot standoff)



High concrete damage (500 pounds of TNT at 10-foot standoff)



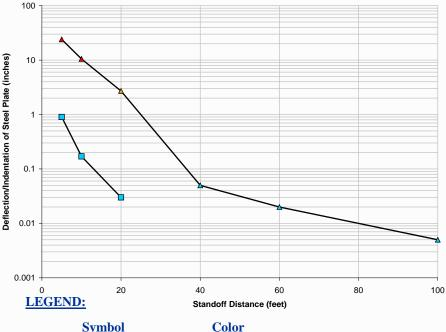
Estimated concrete damage levels versus standoff distance



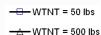
Steel tank damage

B-07-149 pg 10

- Estimated steel tank damage based on deflection of tank's front face and peak plastic strains
- Analysis of low standoff distance_ 5 and 10 feet for VBIED shows moderate to high peak deflections and strains borderline of whether tank can support contents



Symbol



High Damage

Moderate Damage


Low Damage

Rigid body displacements for MPIED and VBIED loads for the half-full AST

Case	Run	Loading Description		Peak	Peak Strain
		TNT	Standoff	Deflection of	on Front
		(lb)	(ft)	Mid-Front	Face (%)
				Side (in)	
	04	50	5	0.2	0.1
MPIED	07	50	10	0.1	0
	01	50	20	0.1	0
VBIED	06	500	5	16	26.4
	09	500	10	6.4	11.6
	03	500	20	1.6	0.6
	10	500	40	0.1	0
	11	500	60	0.1	0
	12	500	100	0	0

CONVAULT 2,000 GA TANK, 500 LBS TNT AT 10 FT 0.2 Time =

Contours of Effective Plastic Strain max ipt. value min=0, at elem# 1211 max=0.242027, at elem# 2033



High deflection with moderate plastic strain in primary steel tank and internal frames (500 pounds of TNT at 10 foot standoff)

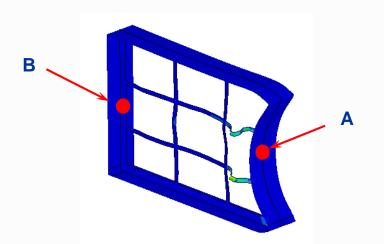


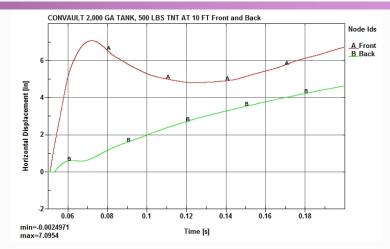
Comparison of half-full and no water

B-07-149 pg 11

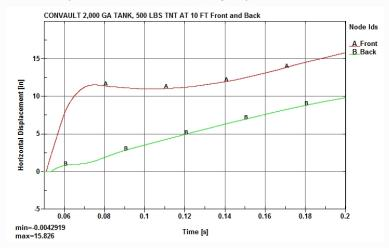
Half-full AST performed better than empty

- Added mass helps to limit rigid body displacement
- Added mass and pressure provided by fluid inside AST help to limit inward deflection of front face





Displacement of front and back faces (AST – half-full with liquid)



Displacement of front and back faces (AST – empty)



B-07-149 pg 12

Summary

- Secondary concrete tank provides attenuation of explosive loads and protects primary steel tank
 - Performance of Convault tank likely to compare favorably to competitors' tanks without exterior concrete shell

Standoff

- AST performs well when adequate standoff distances provided
 - + MPIED: greater than 5 feet
 - + VBIED: greater than 20 feet



Example of standoff distance enforced with the use of bollards